
HCX WASHDOWN STATION

HOT & COLD WATER MIXING STATION

The HCX (Hot/Cold Water Mixing) Station combines simplicity and cost effectiveness with the reliability and safety inherent in all ThermOmegaTech® washdown stations. The HCX station uses individual globe valves to mix hot and cold water to the desired proportion with the outlet temperature clearly displayed on the integrated, easy to read temperature gauge.

The HCX station is available in stainless steel or brass/bronze construction and can be ordered with our exclusive SmartFlow feature. This thermostatically controlled in-line safety shutoff valve (shown inset) will reduce flow should the outlet temperature exceed the factory set point and shut down 10°F above that with a minimal amount of leakage. Available set point temperatures are 125°F, 135°F, 150°F. This unit is not designed for steam service. Please refer to our STVM® Washdown Station product sheet for steam and water mixing applications.





HCX with SmartFlow installed

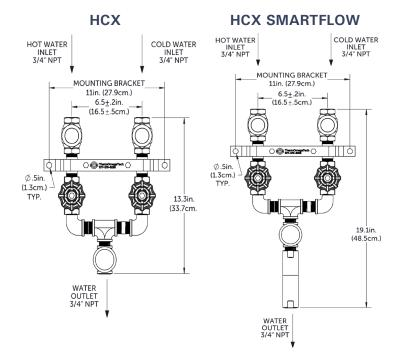
SPECIFICATIONS

TECHNICAL DATA	
Maximum water pressure	150 PSIG
Maximum water inlet temperature	200°F (93.3°C)
Approximate weight (w/o hose & gun)	11.3 lbs. (5.13 Kg)

SIZES AND PIPE CONNECTIONS		
Mixing Station	¾" NPT inlets and outlet	
Hose	¾" NPT (male) swivel x ½" NPT (male) swivel	
Gun	Accepts ½" male NPT	

MATERIALS	
Mixing valve body	Stainless Steel or Bronze
Globe valves	Stainless Steel or Bronze/B62
Check valves	Stainless Steel or Bronze
Temperature gauge	Stainless Steel/Plexi-glass
Mounting bracket	Stainless Steel
Pipe fittings	Stainless Steel or Brass/Bronze
Hose rack	Stainless Steel

DIMENSIONS



HCX WASHDOWN STATION

HOT & COLD WATER MIXING STATION

ACCESSORIES



Washdown Gun

- Rated at 350 PSIG
- Max working temperature of 195°F (90.6°C)
- Adjustable cone angle from 0° to 60°
- Weighs 2.1 lbs
- ½" FPT inlet
- Positive shut-off

Hose Assemblies

Colors Black, White Creamery

Tube EPDM

Reinforcement 4 Textile Plies

Cover EPDM Smooth Finish
Fitting material Brass and Plated Steel
Working pressure 300 PSIG (20.7 BAR)
Temperature limit 200°F (93.3°C)

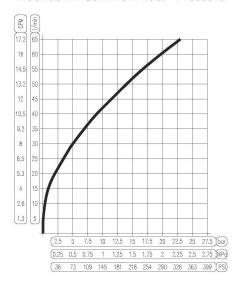
Nominal I.D. 3/4"

Standard lengths 25ft, 50ft, & 75ft.

Not intended for steam service

Washdown Gun Flow Rate - Pressure

Washdown Gun Flow Rate - Pressure



ORDERING INFORMATION

Part Number	Description
377 - 510030 - 000	HCX, Brass construction
377 - 510130 - 000	HCX, Stainless Steel construction
377 - 610030 - XXX	HCX with SmartFlow, Brass construction ¹
377 - 610130 - XXX	HCX with SmartFlow, Stainless Steel construction ¹
940 - 000100 - 050	50ft. Black Hot Water Hose (25, 50, and 75 feet lengths available)
940 - 100100 - 050	50ft. White Creamery Hot Water Hose (25, 50, and 75 feet lengths available)
941 - 410110 - 000	Blue Washdown Gun

NOTES

1. Available shut-off temperatures: 125°F (51.6°C), 135°F (57.2°C), 150°F (65.6°C)



1-877-379-8258 www.ThermOmegaTech.com